The most common things Londoners do at night (at least once a week) are everyday tasks

such as: **Shopping** or **personal errands** (42%). They also engage in other activities

including: socialising in a pub or bar (22%), doing a fitness activity (19%), socialising

somewhere other than a pub or bar (17%), attending a Cultural activity (10%),

educational activity (8%). People also go out in order to Care for others (8%).

attending a COMMUNITY, religious or voluntary group (10%), doing an








WHAT TYPE OF LONDONERS ARE ACTIVE AT NIGHT?


















Those Londoners who are active at night tend to include: Inner London residents, people in the ABC1 social grade, aged under 50, non disabled and men.

## NUMBER OF LONDON WORKERS AT NIGHT

2017

8.8 million

There are 1.6 million night-time workers across all industries, or sectors, and occupations of London's economy. This is

Population of

London is set to grow



WHO ARE MORE LIKELY TO WORK AT NIGHT?

62% of night-time workers in 2017 were MEN

35% of working 45-49 year olds are night time workers

At 33%, the growth in BAME night-time workers has been faster, than for all night-time workers, at 25%

LONDON'S INDUSTRIES AT NIGHT









The workforce in some industries is made up of a high proportion of night-time workers. This includes **Accommodation and food services** (57% of people in this industry work at night), **Transportation and storage** (54%), **Arts**, entertainment and recreation (44%).

Some industries employ large numbers of people at night because they are large industries; night workers make up a modest proportion of the overall workforce. They include **Health**, with **191,000 night-time workers**.



www.london.gov.uk/gla-economics-publications

## LONDON'S

## NIGHT TIME ECONOMY

LONDON'S TRANSPORT AT NIGHT





Improvements in night travel are a key priority for **Londoners** who go out most at night, **that is men to work** and **18-24 year olds for leisure.** 

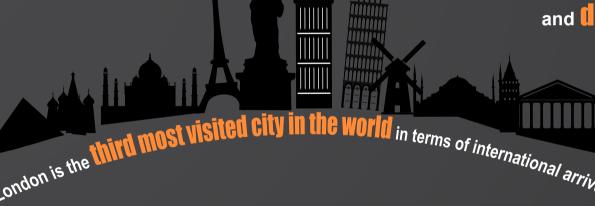
The introduction of the **Night Tube on Friday and Saturday** nights in late 2016 was a notable extension of night time public transport provision.

## LONDON'S VISITORS

London welcomed 32 million overnight visitors in 2016



Overnight visitors spent £16.2 billion in total in London in 2017, of which international visitors spent £13.5 billion, and domestic visitors spent £2.7 billion



WHAT DO VISITORS DO AT NIGHT?











At night visitors prefer to go to **restaurants** (73%), go **sightseeing** (60%), drink at **pubs** (46%), go to the **theatre** (40%) and go **shopping** (36%).

Visitors travel mainly by Tube (81%) or Walking (75%) at night.



